#### **Applied Microscopy**

# **Guide: Submission Steps**

**Last Update: 2019.04.13** 

### Applied Microscopy **Submission Steps**



#### **Submission Steps**

- 1. Article Type Selection
- 2. Attach Files
- 3. Review
- 4. Additional Information
- 5. Manuscript Data


# Applied Microscopy Submission Steps <0> Log-In

#### **Applied Microscopy**

HOME • LOGIN • HELP • REGISTER • UPDATE MY INFORMATION • JOURNAL OVERVIEW MAIN MENU • CONTACT US • SUBMIT A MANUSCRIPT • INSTRUCTIONS FOR AUTHORS







#### **Applied Microscopy**

ease Enter the Following	Insert Special Character
Username: Password:	
Author Login Review	ver Login   Publisher Login
Or Login	via: D What is ORCID?
Send Login Details Regis	ster Now Login Help Manuscript Services
	right © 2019 Aries Systems Corporation.

**SpringerOpen-Applied Microscopy:** https://appmicro.springeropen.com/e-Submisson: https://www.editorialmanager.com/appm

# Applied Microscopy Submission Steps <0> Log-In (Submit New Manuscript)

#### **Applied Microscopy**

HOME • LOGOUT • HELP • REGISTER • UPDATE MY INFORMATION • JOURNAL OVERVIEW
WAIN MENU • CONTACT US • SUBMIT A MANUSCRIPT • INSTRUCTIONS FOR AUTHORS

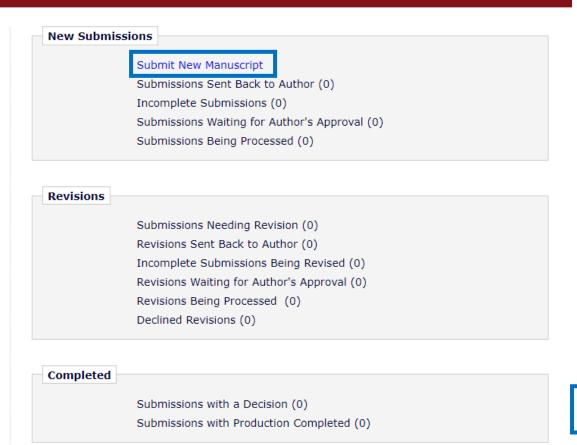


#### **Author Main Menu**



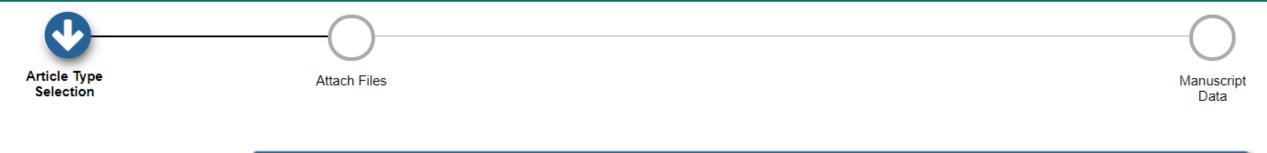
Alternate Contact Information

Unavailable Dates



**Click 'Submit New Manuscript'** 

### Applied Microscopy Submission Steps <1> Select Article Type

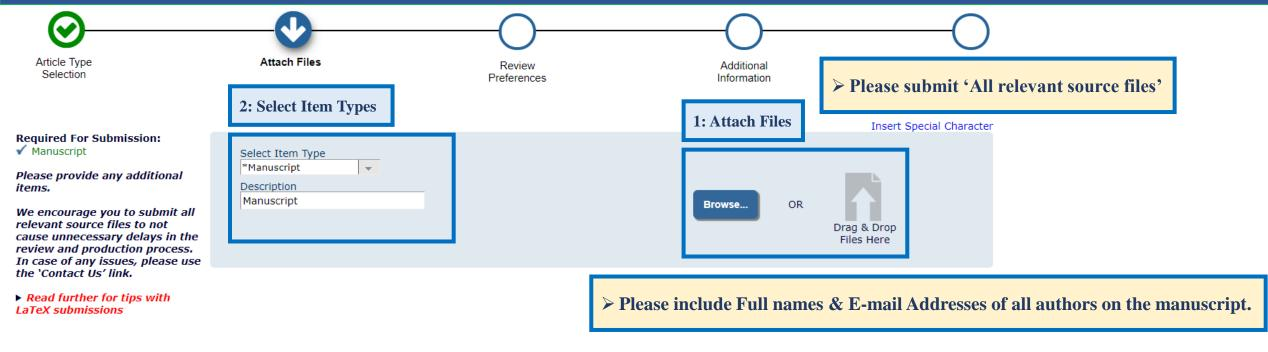


Choose the Article Type of your submission from the drop-down menu.

'Article Type'
-Research
-Short Report
-Technical Report
-Review
-Novas Imago



## Applied Microscopy Submission Steps <2> Attach Files



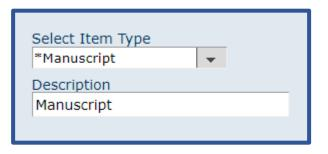
The order in which the attached items appear is the order established by this publication. You may re-order any items of the same type manually if necessary.



### Applied Microscopy Submission Steps <2> Attach Files (Declarations)

please write 'Not Applicable'.

(Neither omitting, nor remaining as blank)



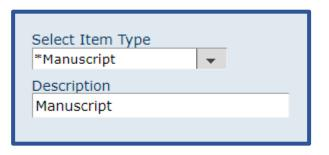
'Declarations' should be included in the 'Main Text' on the manuscript. Location After 'Conclusions' & 'Abbreviations Before 'References' All sub-sections should be mentioned. **Ethics approval and consent to participate Consent for publication** (If any of it is omitted, Availability of data and material it could cause unnecessary delays.) **Competing interests Funding Authors' contributions** Acknowledgements **Authors' information (optional)** If it's not applicable, (ex)

**Please Note (Before Submitting the Manuscript)** 

Acknowledgements

Not Applicable.

## Applied Microscopy Submission Steps <2> Attach Files (Declarations)



#### **Please Note (Before Submitting the Manuscript)**

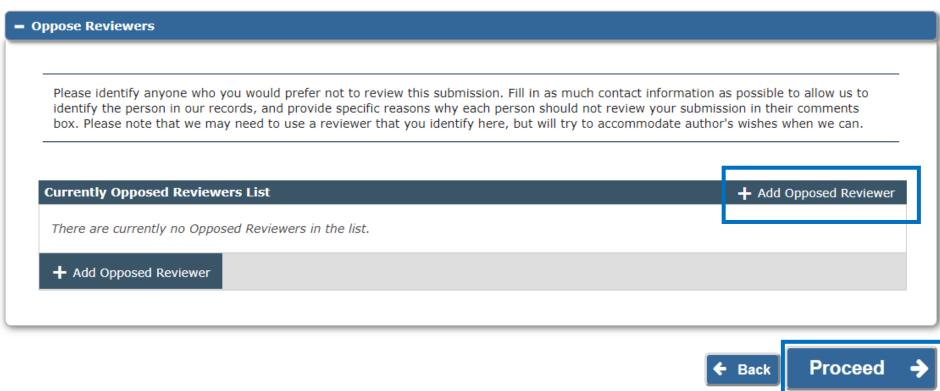
'Declarations' should be included in the 'Main Text' on the manuscript.

	<b>Declarations: Sub Sections</b>	Link for Details
•	Ethics approval and consent to participate	https://www.springeropen.com/get- published/editorial-policies#ethics+and+consent
•	Consent for publication	https://www.springeropen.com/get- published/editorial- policies#consent+for+publication
	Availability of data and material Competing interests Funding Authors' contributions Acknowledgements Authors' information (optional)	https://appmicro.springeropen.com/submission-guidelines/preparing-your-manuscript/research

# Applied Microscopy Submission Steps <3> Review Preferences

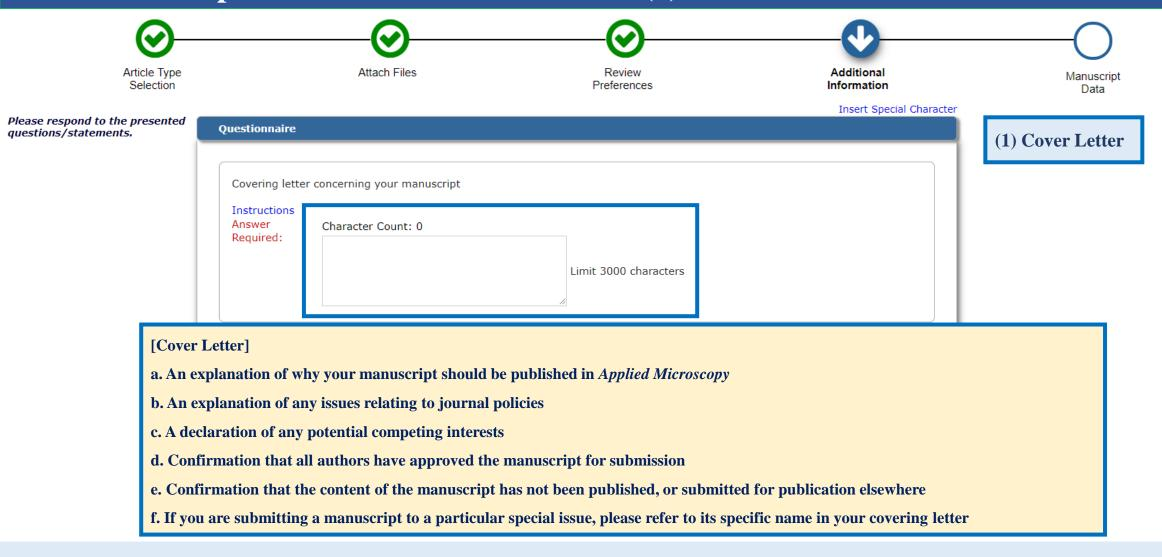


Please provide the requested information.



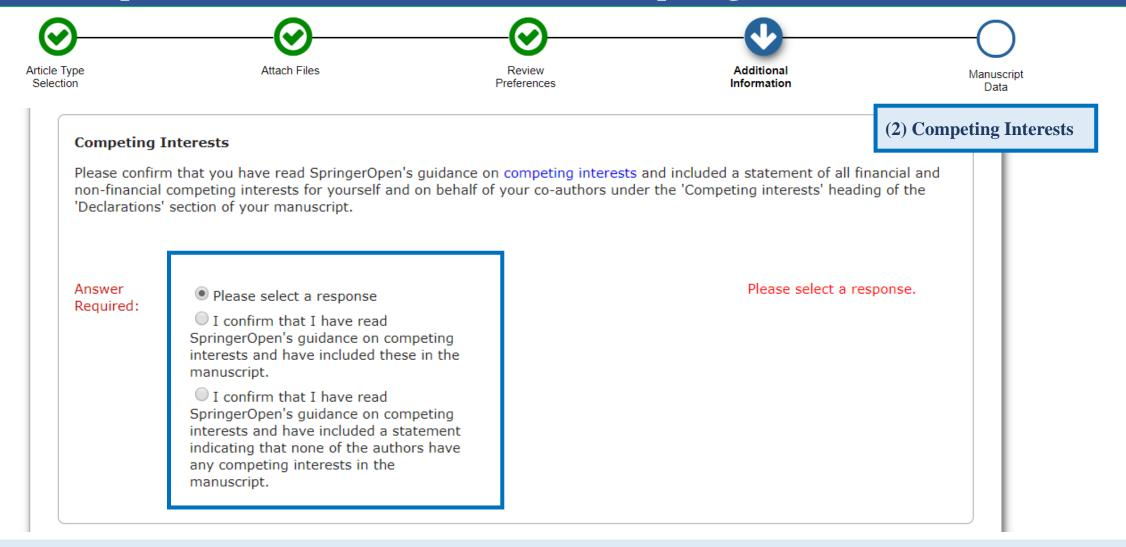
#### **Applied Microscopy**

#### **Submission Steps <4> Additional Information (1) Cover Letter**

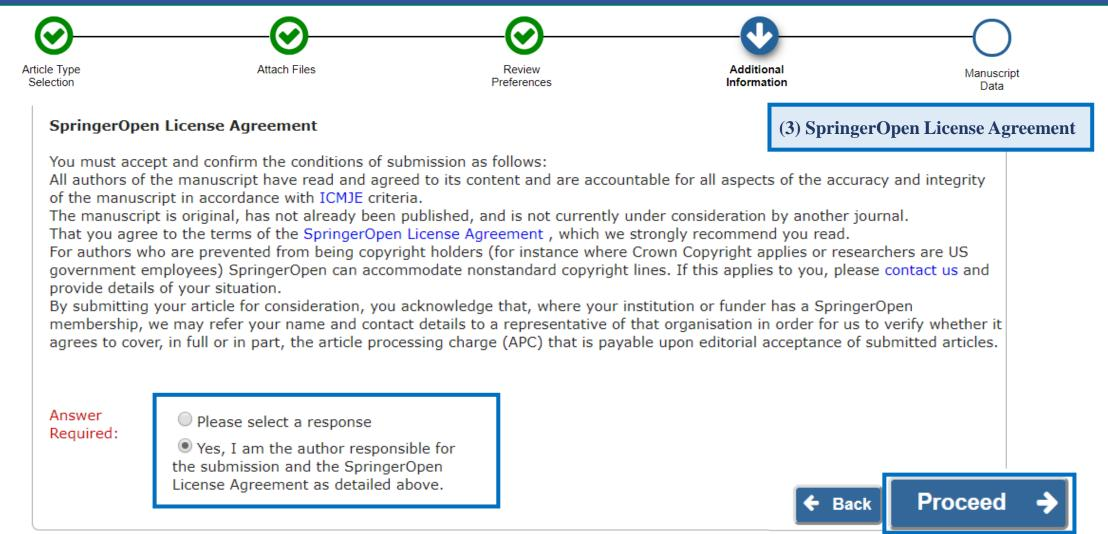


#### **Applied Microscopy**

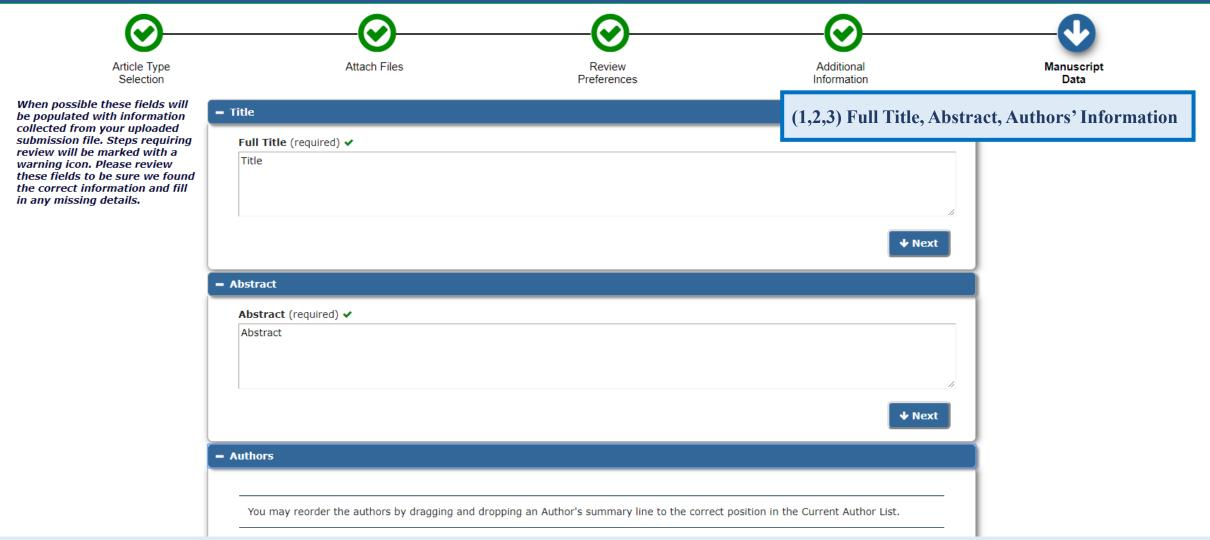
#### **Submission Steps <4> Additional Information (2) Competing Interests**



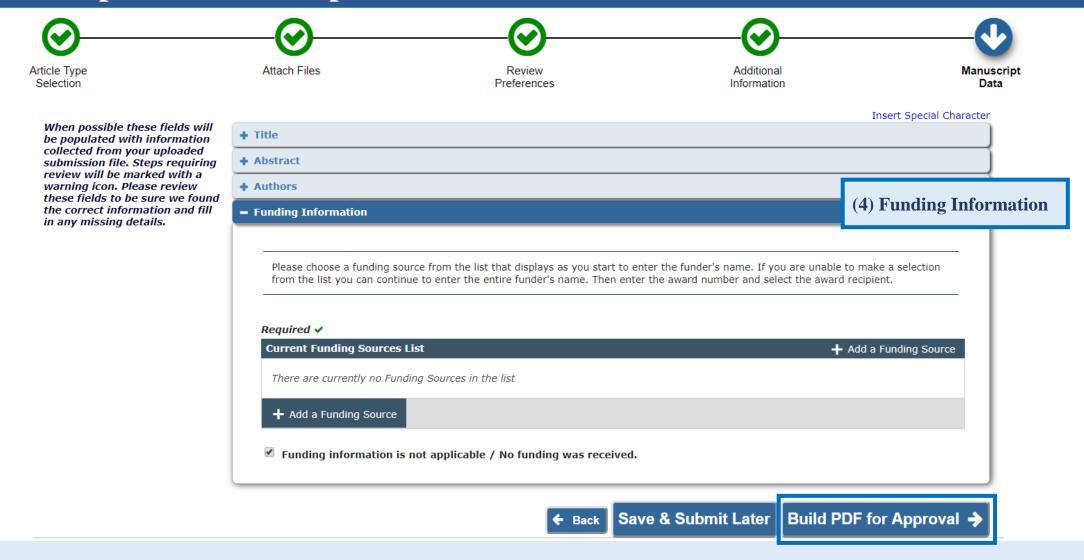
#### **Submission Steps <4> Additional Information (3) SpringerOpen License Agreement**



# Applied Microscopy Submission Steps <5> Manuscript Data



### Applied Microscopy Submission Steps <5> Manuscript Data



**SpringerOpen-Applied Microscopy:** https://appmicro.springeropen.com/e-Submisson: https://www.editorialmanager.com/appm

## Applied Microscopy Submission Steps

#### **Contact Information**

Juhyun Han

**Editorial Assistant** 

Applied Microscopy

Korean Society of Microscopy

E-mail: appmicro.office@gmail.com